Active Bystander Programme – December 2023

LLR Organisation	Total
UHL	88
LPT	20
LLR ICB	19
City Council	11
County Council	9
Rutland Council	1
LOROS	2
LLR Adult Social Care	1
Total	151

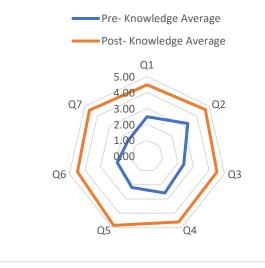
Region	Total				
Black Country	2				
Birmingham and Solihull	1				
Chesterfield	1				
Coventry and Warwick	3				
Derbyshire	11				
EMAS	2				
Herefordshire and Worcestershire	3				
Lincolnshire	1				
EMAS2Herefordshire and Worcestershire3Lincolnshire1Nottinghamshire15Wye Valley2					
Wye Valley					
WMAS					
Northamptonshire	22				
Northamptonshire Total					

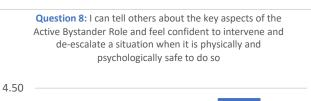
Demographics

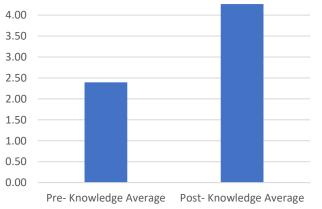
215 total Active By	stander D	Delegates							
Gender		Age		Ethnicity		Sexual Orientation		Disability	
Prefer not to say	1%	18-30	12%	Arab	1%	Bisexual	1%	No	85%
Female	87%	31-40	14%	Black African	4%	Gay	2%	Yes	10%
Male	11%	41-50	32%	Asian British	1%	Heterosexual	86%	Prefer not to say	5%
Non-binary	1%	51-60	26%	Black British	1%	Lesbian	4%		
		61-70	2%	Black Caribbean	3%	Queer	0%		
		Prefer not to say	4%	European	1%	Prefer not to say	7%		
				Indian	20%				
				Irish	1%				
				Pakistani	1%				
				White British	59%				
				White Irish	1%				
				Other	4%				
				Prefer not to say	3%				

Evaluation: Knowledge Questionnaires

Knowledge Questionnaire Results







200 people completed

Rating scale Q1-7: **1**= No Knowledge Stage **6** = Advance Knowledge and Skills stage Rating scale Q8: **1** = Strongly Disagree **5** = Strongly Agree

Workshop Feedback

How would you rate ABP workshops from 1-10? (1 being poor and 10 being excellent) (161 people completed after workshop 2) 10 - 52% 9 - 20%

9 – 20 % 8 – 19%

7 – 13%